NBD-NIR Interaction

Mattia Anzola

June 2019

1 NBD

Figure 1: 4-amino-1-nitrobenzoxadiazole, NBD

Simulations with GROMOS, CHARMM and GAFF were performed.

2 NIR

Simulations with GROMOS, CHARMM and GAFF were performed.

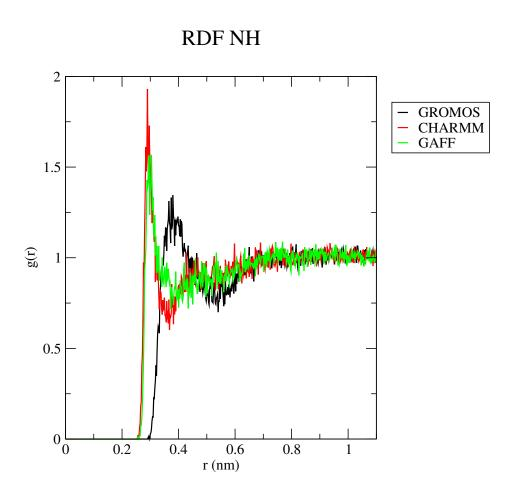


Figure 2:

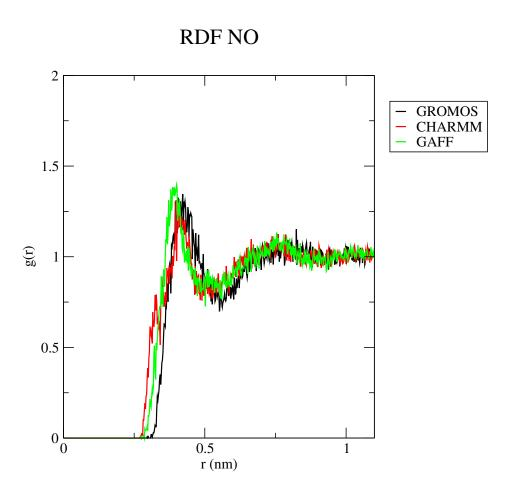


Figure 3:

HNCC Dihedral

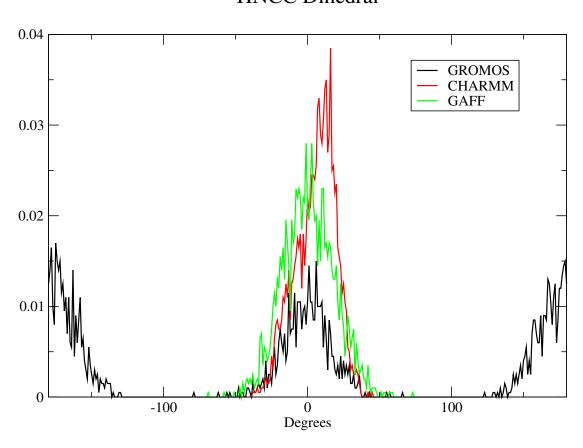


Figure 4: Caption

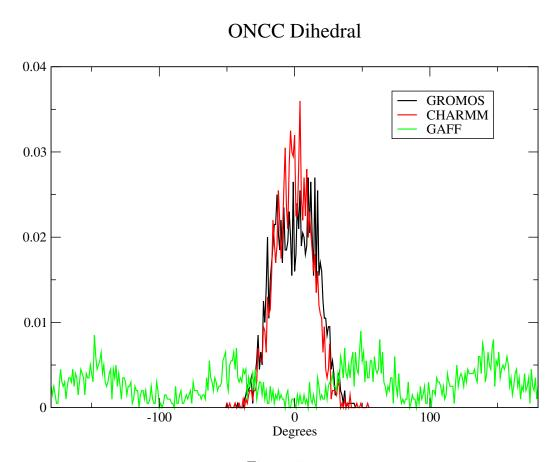


Figure 5:

Figure 6: methoxy-nilered, NIR $\,$